Systemic impact of performance assessment system for consistent monitoring of Water and Sanitation service levels

Dhruv Bhavsar, Jaladhi Vavaliya, Dhruv Bhavsar, Dhwani Sheth Dinesh Mehta, Meera Mehta

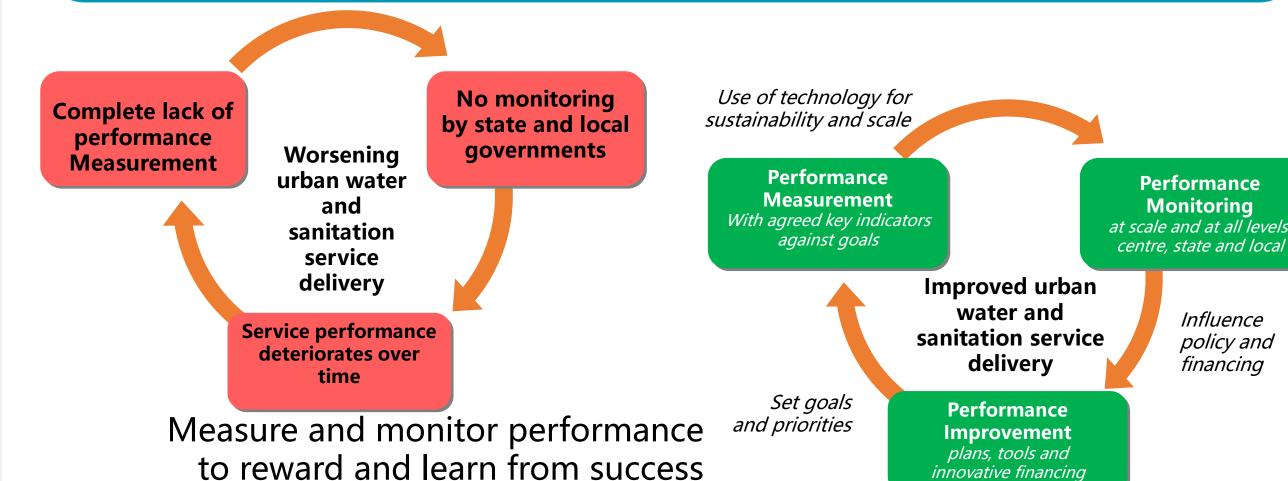


"You cannot improve what you cannot measure!"





From infrastructure creation to service delivery



Journey from paper-based systems to digital system"

PAS Framework and PAS online portal

NATIONALLY ALIGNED

and demonstrate results

With national Service Level Benchmarking initiative **TECHNICALLY SOUND**

Review of International and Indian efforts, Stakeholder consultations, Pilot studies **ANNUAL CITY LEVEL MONITORING**

equity in service

Time series comparisons

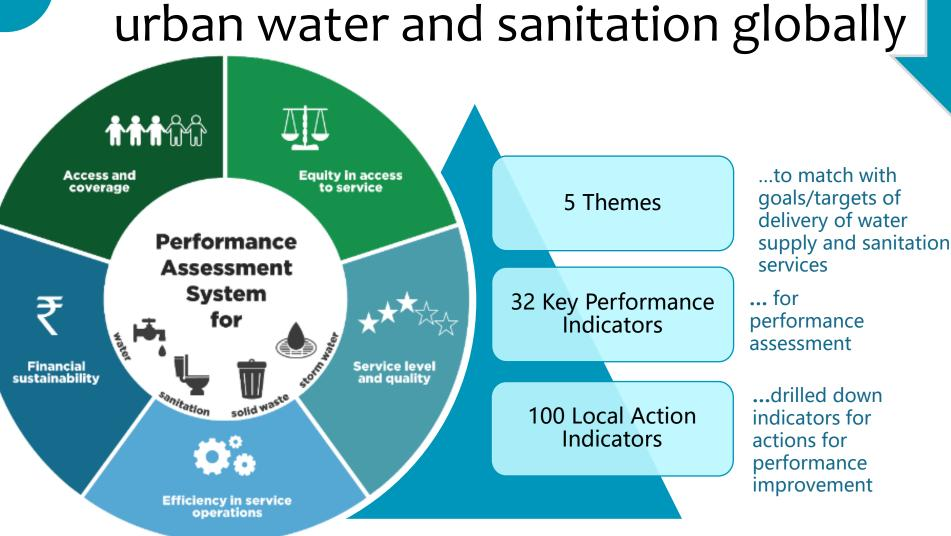
Know your city and Compare Your city : city can compare itself with another city based on its

respective class or district

Online module – self reporting by city governments

collection in slums



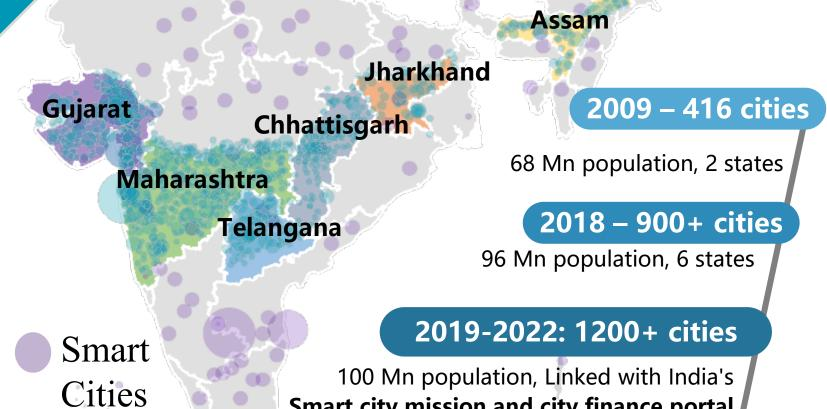


One of the largest databases for

15 years of PAS at scale

assessment

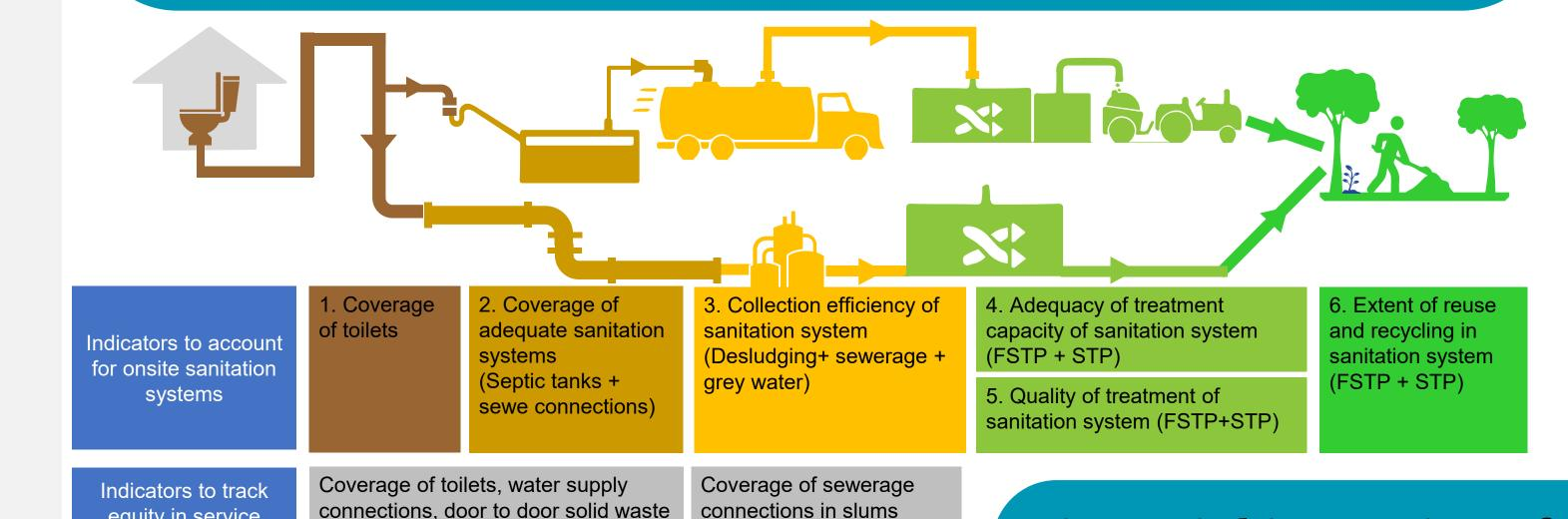
www.pas.org.in



2023- widen the spread In discussion with MoHUA and other Indian states and international developing countries like Nepal and Zambia

Smart city mission and city finance portal

Framework suited to local context - Added lens of equity, slums and on-site sanitation



Dashboards for different user groups, and

enable time series comparisons across cities

What set PAS apart?

Inclusive

- Indicators include onsite systems • Indicators on equity in service
- Available in local languages

Financial incentives for sustaining PAS - Institutionalized

through intergovernmental fund transfers

Government ownership and

- responsibility
- Self assessment portal information

Work at scale annually – no one-off pilots!

- reported by officers from city governments
- Indicators on human resources, complaint redressal and resource planning and management

Data reliability

- Standardized system to report on quality and reliability of indicators
- based on source of data
- Inbuilt validation checks

Financial sustainability

- Indicators on Financial sustainability for cost
- recovery, collection efficiency etc.

Assessing safe and sustainable services across the full service chain

 Monitor service provision rather than just infrastructure - Efficiency in service operations, service level and quality

Scalable, impactful and sustainable

- Used by 1000+ cities over 10 years
- Reliable, easily accessible and consistent state level data
- Used for different purposes at city and state levels
- ease for states and cities to meet compliance requirements

Gradual but consistent strengthening of data quality

Systematic Approach for Data Reliability Assessment

Over the past decade reliability of data is seen to be increasing Automatically calculates the reliability for an procedure indicator with a set of questions that address the conditions in each reliability band as listed in the maintained as SLB Handbook. appropriate with at least periodic updat **Reliability C** Data is extrapolated from a limited sample or documented evidence

Over the past decade reliability of data is seen to be increasing

Reliability B ■ Reliability A

Wide range of users – Towards data driven governance

13th FC:

~10 Billion USD

35% performance grant

14th FC:

~10.5 Billion USD

20% performance grant

15th FC

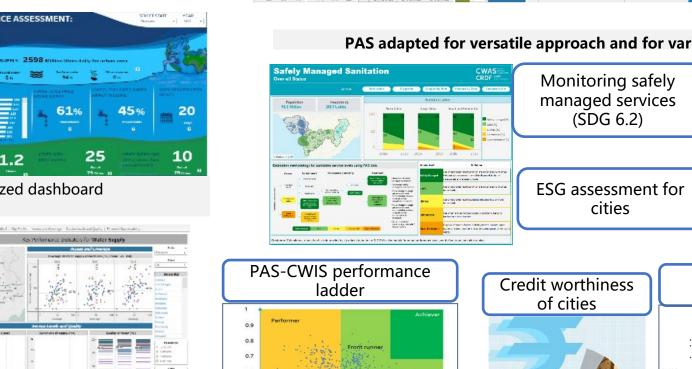
~14 billion USD

performance linked grants

• State can assess thematic performance on state profile tab. Identify areas for improvement- using <u>interactive dashboards</u> **State profile:** State can assess thematic Customized dashboard performance at state and city level

Interactive dashboard

Review the year wise improvement of the ULB using know your





City Profile



GOVERNMENT AGENCIES City/State governments, SFCs for

FINANCIAL

and formulation

REGULATORS

INSTITUTIONS

policy making, assessments for improvement plans, reporting

ADB, World Bank - information for

project identification, selection

CAG, State Technical Boards - To

assess regulatory compliance



The 13th, 14th and 15th Finance

Commission of the Government if

India endorsed operationalizing of

State Government must notify or cause

all ULBs to notify by the end of a fiscal

year the service standards and targets

A notification must be published in the

state gazette to ensure compliance

SLB Process. It introduced a

performance-based grant

RESEARCHERS Academicians, students of

planning or technology colleges

CONSULTANTS For consulting assignments documents, City

in preparation of Vision Development Plans, City **Sanitation Plans**











